

Beaver County Youth Ambassador Program

FALL-2023

DEMOGRAPHIC BREAKDOWN

526 YOUTH ATTENDED THE TWO YAP EVENTS THIS FALL
309 ATTENDED THE HIGH SCHOOL EVENT
217 ATTENDED THE MIDDLE SCHOOL EVENT
160 FIRST TIME ATTENDING YAP EVENT
288 YOUTH PARTICIPATED IN THE SURVEY
54.7% SURVEY COMPLETION RATE
AVERAGE AGE 15.2 YEARS OLD

Caucasian/White **76.4%** Black/African American **12.8%** Biracial /Multi Racial **8%** Asian **0.7%** Hispanic/Latino **0.7.%** American Indian/Alaskan Native **0.7%** Other **0.3%** Blank **0.3%**

BENEFITS OF YOUTH AMBASSADOR PROGRAM

91.2% CHANCE TO HELP OTHERS

89.5% OPPORTUNITY TO LEARN MORE

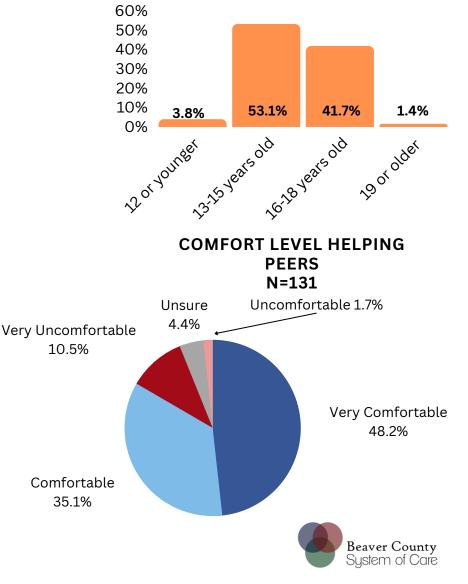
80.7% OPPORTUNITY TO GROW PERSONALLY


73.7% OPPORTUNITY TO CONNECT WITH FRIENDS

1.7% OTHER

N=114



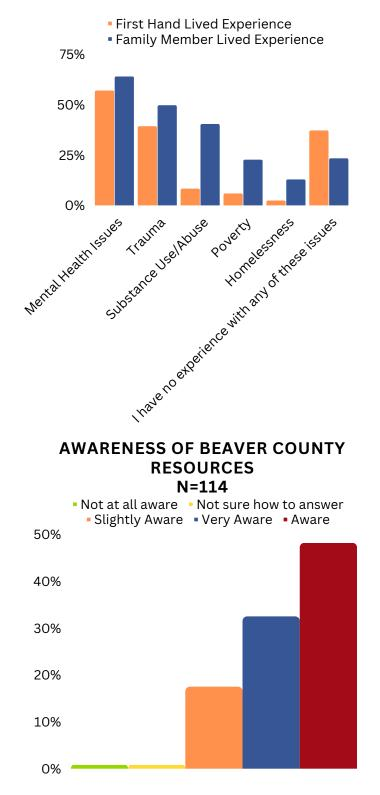




Beaver County Youth Ambassador Program

FALL 2023

Lived Experience



76.7% HAVE HAD CLOSE FRIENDS OR FAMILY MEMBERS WHO HAVE DEALT WITH THE PRESENTING CONCERNS

62.8% HAVE HAD LIVED OR FIRST HAND EXPERIENCE WITH ANY OF THE PRESENTING CONCERNS




17 OF 20 YAP SCHOOL DISTRICTS REPRESENTED WITH A RANGE OF 1-60 STUDENTS
16.9 AVERAGE NUMBER OF STUDENTS WITH A MEDIAN OF 15 STUDENTS

TOP 3 SCHOOLS REPRESENTED:

HOPEWELL BIG BEAVER FALLS SOUTHSIDE

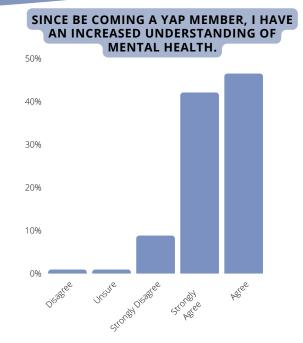




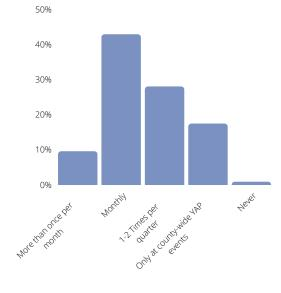
Beaver County Youth Ambassador Program

FALL 2023





	STATEMENTS THAT WERE TRUE FOR NEW OR JUNIOR HIGH STUDENTS:	JUNIOR HIGH	HIGH SCHOOL	TOTAL RESPONDENTS
	am enjoying this YAP event.	30.7% (46)	69.3% (104)	150
	am meeting new people	31.9% (30)	68.1% (64)	94
	am learning about mental health	31.2% (37)	68.6% (81)	118
	am learning about mental health resources in Beaver County	28.1% (32)	71.9% (82)	114



HOW OFTEN DOES YOUR SCHOOL DO YAP SPONSORED PROGRAMMING? (N=114)

